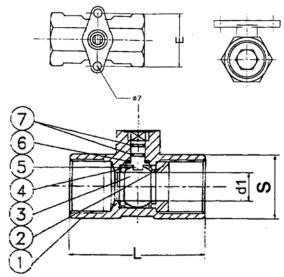
1-PC TYPE BALL VALVES, SCREWED ENDS WITH MOUNTING PAD

MATERIAL: S.S. 316 (INVESTMENT CASTING) **REDUCED PORT, 800 WOG** SIZE: 1/2" thru 2"



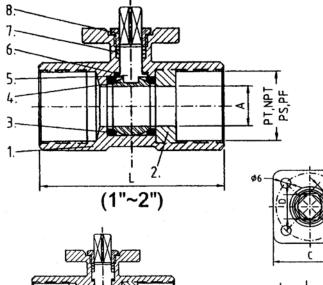
	MATERIA	LS	LIST		DIN	/EN	SIC
No.	PART NAME	Q'TY	MATERIAL	SIZE	d1	L	Η
1	BODY	1	SUS 316	1/2"	9.2	56.5	21
2	CAP	1	SUS316	3/4"	12.5	59	28
3	BALL	1	SUS 316	3/4	12.5	59	20
4	SEAT	1	PTFE	1"	15	71	32
5	THRUST WASHER	1	PTFE	1-1/4"	20	78	35
6	STEM	1	SUS 316	1-1/2"	25	82	42
7	O-RING	2	VITON				
				2"	32	100	47

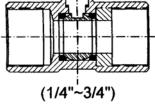
	SIZE	d1	L	Η	Е	S		
	1/2"	9.2	56.5	21.5	38	25		
+	3/4"	12.5	59	28.5	38	32		
	1"	15	71	32.5	38	38		
	1-1/4"	20	78	35.5	38	49		
+	1-1/2"	25	82	42	38	53		
	2"	32	100	47.5	38	65		

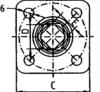
KE-8418

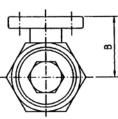
1-PC TYPE BALL VALVES, SCREWED ENDS

WITH DIRECT ASSEMBLY ISO 5211 TOP FLANGE MATERIAL: S.S. 316 & C.S. WCB INVESTMENT CASTING **REDUCED BORE, 1000WOG** SIZE: 3/8" thru 2"











MATERIALS LIST							
		Q'TY	MATERIAL				
NO	PART NAME		316	WCB			
1	BODY	1	316/CF8M	S45C/WCB			
2	CAP	1	316/CF8M	S45C/WCB			
3	SEAT	1	TEFLON	TEFLON			
4	BALL	1	316/CF8M	SUS304/316			
5	STEM	1	SUS316	SUS304/316			
6	GASKET	1	TEFLON	TFELON			
7	SEAL	2	SUS304	SUS304			
8	PACKING GLAND	2	SUS301	SUS301			

DIMENSIONS Unit:mm							
SIZE	A	в	с	D	Е	L	ISO 5211
3/8"	7.0	23	36	11	9	45	F03
1/2"	10.0	25	36	11	9	50	F03
3/4"	12.5	32	36	11	9	60	F03
1"	15.0	35	36	11	9	73	F03
1-1/4"	20.0	38	44	14	9	78	F03
1-1/2"	25.0	42	44	14	11	90	F04
2"	32.0	50	44	14	11	100	F04

004 www.kinstonent.com KINSTON ENTERPRISE

e-mail:kstn@ms15.hinet.net